Technical sheet :

220 TJ-XP





Get in touch today for sales enquiries or further information



CONTACT US

C 0800 30 30 90 abequipment.co.nz

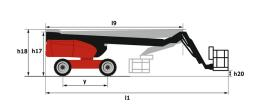
220 TJ-XP Created on June 8, 2022 at 11:29:43 PM UTC

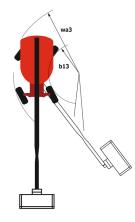
| | | 220 IJ-XP Gleated OII June 6, 2022 at 11.29.45 PM 010 | |
|---|---------|---|--|
| Capacities | | Metric | |
| Working height | h21 | 22 m | |
| Platform height | h7 | 21.74 m | |
| Max. outreach | | 17.78 m | |
| Pendular arm rotation (bottom) | | +-63 ° | |
| Platform capacity | Q | 350 kg | |
| Turret rotation | | 360 ° | |
| Platform rotation (right / left) | | 90 ° / 90 ° | |
| Number of people (inside / outside) | | 3/3 | |
| Weight and dimensions | | | |
| Platform weight* | | 13600 kg | |
| Platform dimensions (length x width) | lp / ep | 2.30 m x 0.90 m | |
| Overall width | b1 | 2.48 m | |
| Overall length | 11 | 10.05 m | |
| Overall height | h17 | 2.52 m | |
| Overall length (stowed) | 19 | 7.35 m | |
| Overall height (stowed) | h18 | 3.03 m | |
| Floor height (access) | h20 | 0.39 m | |
| Jib length | 113 | 2 m | |
| Internal turning radius (over tyres) | b13 | 2 m | |
| External turning radius | Wa3 | 4.40 m | |
| Ground clearance at centre of wheelbase | m2 | 0.44 m | |
| Wheelbase | v | 2.80 m | |
| Performances | | | |
| Drive speed - stowed | | 5.40 km/h | |
| Drive speed - raised | | 1 km/h | |
| Gradeability | | 40 % | |
| Permissible leveling | | 4 ° | |
| Wheels | | | |
| Tyres type | | Solid Tyres Cured-On | |
| Drive wheels (front / rear) | | 2/2 | |
| Steering wheels (front / rear) | | 2/2 | |
| Braking wheels (front / rear) | | 2/2 | |
| Engine/Battery | | | |
| Engine brand / model | | Kubota - V1505.E3B | |
| Engine norm | | Stage IIIA | |
| I.C. Engine power rating / Power (kW) | | 35 Hp / 26.20 kW | |
| Miscellaneous | | | |
| Ground Pressure | | 18.30 dan/cm2 | |
| Hydraulic Pressure | | 400 bar | |
| Hydraulic tank capacity | | 94 | |
| Fuel tank | | 72 | |
| Noise to environment (LwA) | | < 104 dB | |
| Vibration on hands/arms | | < 0 m/s² | |
| Daily consumption ** | | 7.98 | |
| Standards compliance | | | |
| This machine is in compliance with: | | uropean directives: 2006/42/EC- Machinery (revised EN280:2013) - 2004/108/EC (EMC) - 2006/95/EC (Low voltage) | |

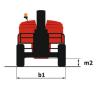
220 TJ-XP - Load chart

2 m |4 m |6 m |8 m |10 m |12 m |14 m |16 m |18 m <u>22 m</u> D3. 20 m ΗЗ <u>18 m</u> 16 m 14 m 12 m mm 10 m mm 8 m 6 m 4 m 2 m 0 2 m 4 m 10 m 12 m 14 m 16 m 0 6 m 8 m 18 m

220 TJ-XP - Dimensional drawing







Load Chart for AWP Metric

Equipment

Standard

230V Predisposition 4 simultaneous movements 4 wheel steer with crab mode Audible alarm and illuminated indicator lamp (leveling, overload, lowering) Backup electrical pump Basket 2,300 mm Continuous turret rotation Differential locking on rear axle Electronic platform compensation Emergency stop button in platform and on frame Engine mounted on sliding platform Fuel gauge with low level indicator Integrated diagnostic assistance Oscillating front axle Protective cover for control panel Rear axle with limited slip differential Remote control for transport

Optional

110 or 230V plug with differential circuit breaker Access control keypad for easy link Additional storage boxes Air predisposition Basket 1,800 mm Battery cut-off Beep on every movement Beep upon travel Biodegradable oil Catalytic cleaner Extreme cold oil Key lock on fuel tank Onboard generator (3,5 or 5 kW) Panel support kit SMS : Safe Man System Safety harness Screen protection on the lower box control Spark arrester Special color paints Tube support kit Turret cover with key lock Water predisposition Working light



Siège Social 430 rue de l'Aubinière - 44150 Ancenis Cedex - France Tel: +33(0)2 40 09 10 11 - Fax: +33 (0)2 40 09 10 97 www.manitou.com



This brochure describes versions and configuration options for Manitou products which may be fitted with different equipment. The equipment described in this brochure may be standard, optional or not available depending on version. Manitou reserves the right to change the specifications shown and described at any time and without prior warning. The manufacturer is not liable for the specifications given. For more information, contact your Manitou dealer. Non-contractual document. Product descriptions may differ from actual products. List of specifications is not comprehensive. The logos and visual identity of the company are the property of Manitou and may not be used without authorisation. All rights reserved. The photos and diagrams contained in thisbrochure are provided for information only.

MANITOU BF SA - Limited company with board of directors - Share capital: 39,668,399 euros - 857 802 508 RCS Nantes

